

### spordle

# SPORDLE ACCOUNT GUIDE

2022-2023

noha-hockey.ca


## Creating an Account

Step One:

Go to:

account.spordle.com

Click "Sign Up"





### Creating an Account

#### **Step Two:**

Enter your account information. You will receive a confirmation email with a code to enter.

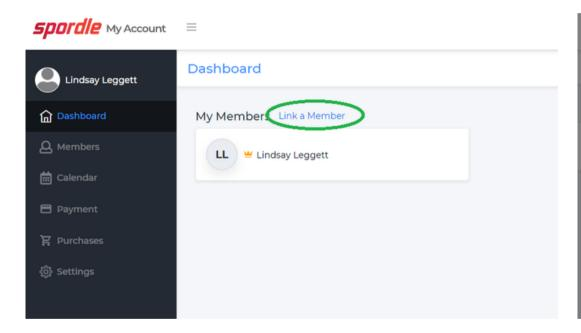
ack to login <i>Spordle</i> M	v Account
Sign up	<b>,</b>
L Email	
irst name	
ast name	
Password	0
Confirm password	
English	~
Sign up - <del>)</del>	,

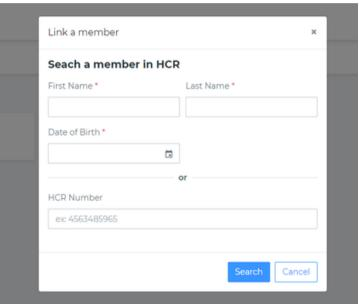


### Creating an Account

#### **Step Three:**

Once you've logged into your account, you must <u>add yourself as a Member</u> to link your member profile to your account.



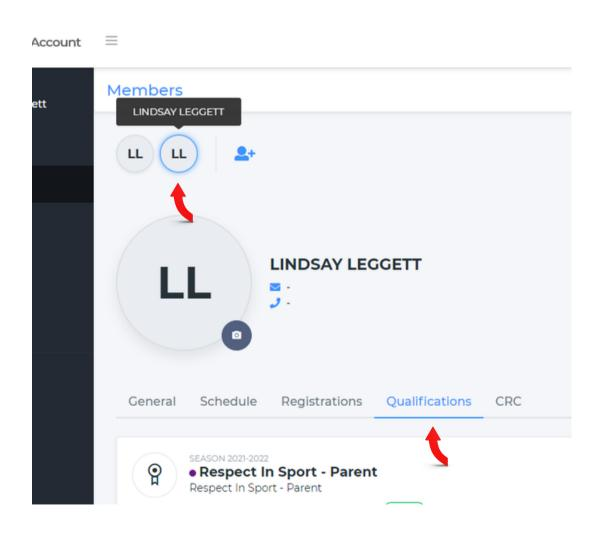


Enter your name and birthdate, or your HCR ID number, if you have it.



### Viewing Certifications

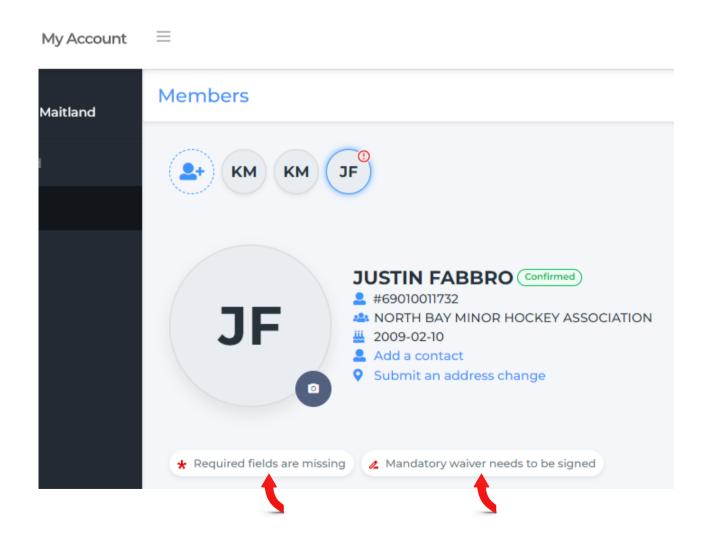
To view your existing qualifications, make sure you have the right Member selected.





### **Updating Waivers**

If your account has an! you will need to update waivers. Start by clicking the \* button.





### **Updating Waivers**

Fill out the forms and click "Confirm"

Missing information	×
	formation for this member. the fields below.
Identify as Indigenous *	
Select v	
Ethnicity *  Search	
Email *	Citizenship *  Search   V
Cancel	Confirm



### **Updating Waivers**

Read the terms, select "I Agree", and click "Save"

